
WORK SAFE! GRAPHIC SECURITY TRAINING

TRAINING ABOUT ROBBERIES





SECURITY SHARED SERVICE







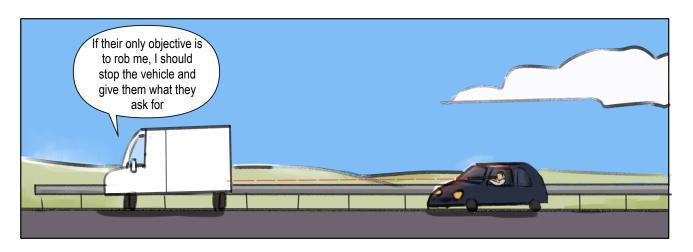



I should avoid carrying a lot of cash or other high valuable goods in areas where criminality rates are high.

Look for more tips in the last pages







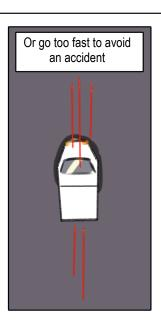







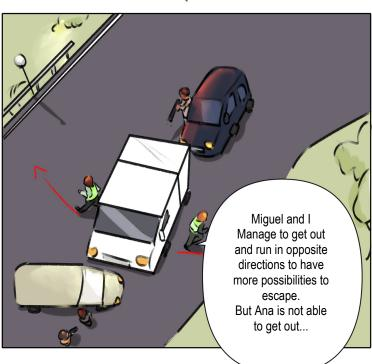
If the road is complete blocked or the obstacles are too big, as a last resort, I should turn around and drive away













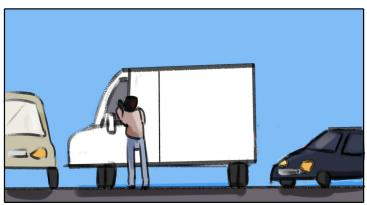


Ana was afraid, could not react and escape and therefore remained in the vehicle

If she cannot escape, she has to comply with the demands of the attackers and do what she is told without putting her life in danger







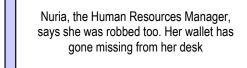
She should stay in the vehicle unless she is told something different from the attackers




After the incident, contact the office as soon it is safe to do so.

To know more about how to react, take a look at the recommendations in the last pages













To know more about how to avoid robberies, take a look at the final pages of this booklet to learn how to prevent and react to these cases




















REMEMBER!

IN AN OFFICE

- Limit the personal valuables you take to the office.
- Reduce the conversations about finances or talk about it discretely.
- Review with staff, depending on their positions, what to do in case of a robbery.

ON THE ROAD

- Before a trip, try to have information about the Security of the journey.
- Change routes and timings.
- Stay alert to what is happening in the route.
- Try to have enough sight of what is going on around you and sufficient space in case we observe something strange, to be able to turn around.

REACTION

- · Keep calm and don't resist.
- Give the attackers all what they ask for. Our security is more important than any material asset, whether it belongs to us or to the organisation.
- Avoid sudden movements, and if we move, tell in loud voice what we are going to do.
- If we are in a group, don't have parallel conversations.
- If we are in a vehicle:
 - Make a quick assessment of the situation to decide to continue or turn around.
 - If we are being shot at and the robbery is imminent, stop the vehicle and comply with what the attackers tell you.
 - If we are being shot at, accelerate to leave quickly, even if we have to hit small obstacles.
 - Rehearse the reversing evasive manoeuvre and put it in practice only if we are not being shot at.
 - Don't drive in zigzag to avoid a traffic accident.
 - If we don't manage to escape, leave the vehicle and run away from it as quickly and far as possible.

gonzalo.depalacios@oxfam.org rocioventaslopez@gmail.com

This material was produced by the Security Shared Service by Rocio Ventas in coordination with Gonzalo de Palacios, Global Security Advisor.





